

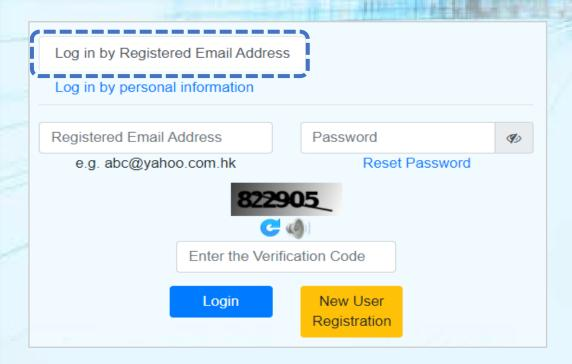
Full-time Degree, Higher Diploma, Diploma of Foundation Studies, Diploma of Vocational Education, Diploma Programmes (AY 2025/26 Entry)

User Guide of "VTC S6 Admission Portal" https://s6portal.vtc.edu.hk/

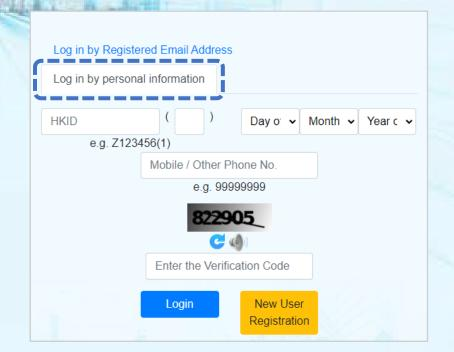
Demonstration on checking offer announcements and registration

Step 1. Login to "VTC S6 Admission Portal" https://s6portal.vtc.edu.hk

1) Enter your Registered Email Address, Password and Verification Code, then click Login



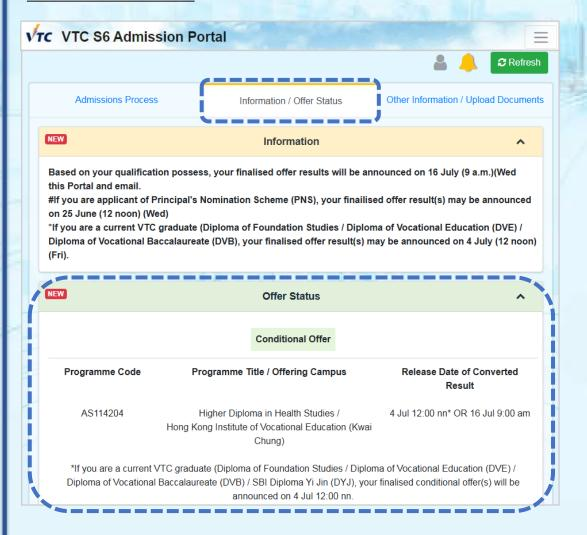
2) Enter your HKID No., Date of Birth, Mobile Phone No. / Other Phone No. and Verification Code, then click Login



OR

Check the Notifications and Offer Status

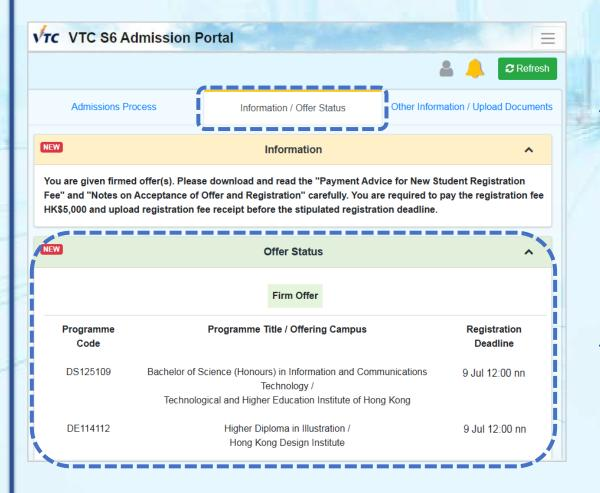
I. Conditional Offer

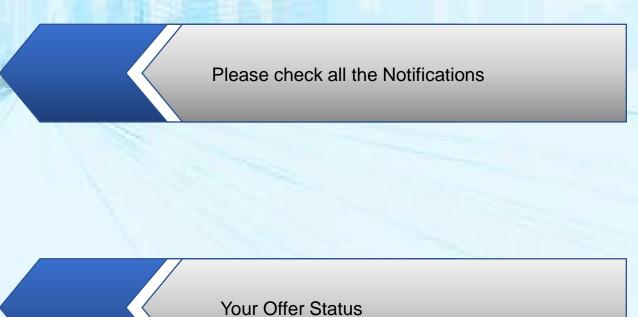


Please check all the Notifications

Your Offer Status

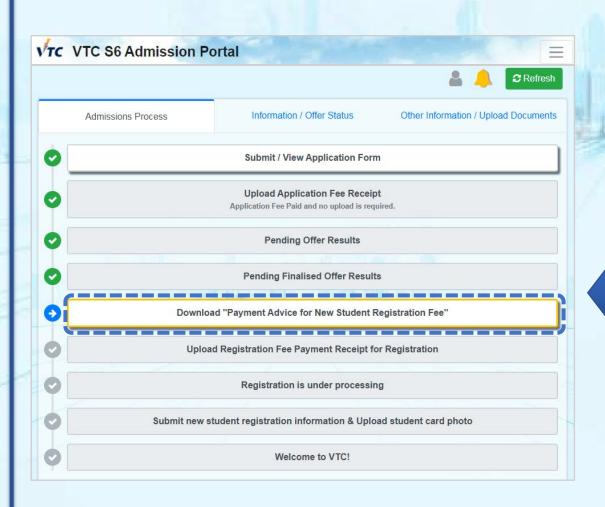
II. Firm Offer



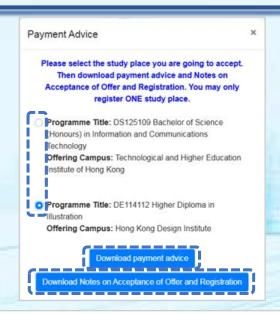


Step 3.

Download the Payment Advice for New Student Registration Fee



If you are given a firm offer, please click to download the "Payment Advice for New Student Registration Fee"















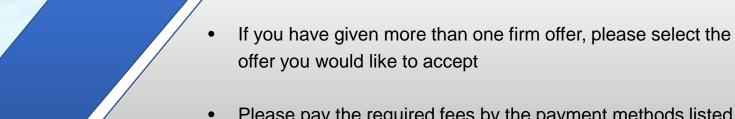




Full-time Degree / Higher Diploma / Diploma of Foundation Studies / Diploma of Vocational Education / Diploma Programme (2025 Entry)

You have been offered a study place in the programme as printed in the "Payment Advice for New Student Registration Fee". To confirm your acceptance of the study offer, you have to:

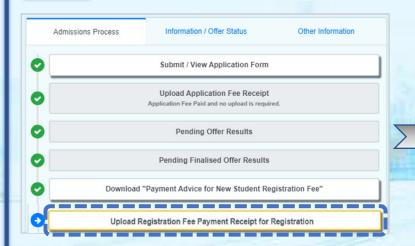
1. Login "VTC S6 Admission Portal" / "VTC Articulation Portal" (https://s6portal.vtc.edu.hk) to download Payment Advice for New Student Registration Fee. (If you have been given more than one firm offer, please select the offer you would like to accept);

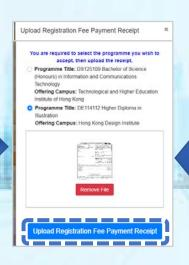


- Please pay the required fees by the payment methods listed on the Payment Advice
- Download and Read the "Notes on Acceptance of Offer and Registration" carefully

Step 4.

Upload the registration fee payment receipt and complete the registration procedures





- Select the programme that you paid the registration fee for
- Click to upload the registration fee payment receipt or the screen capture

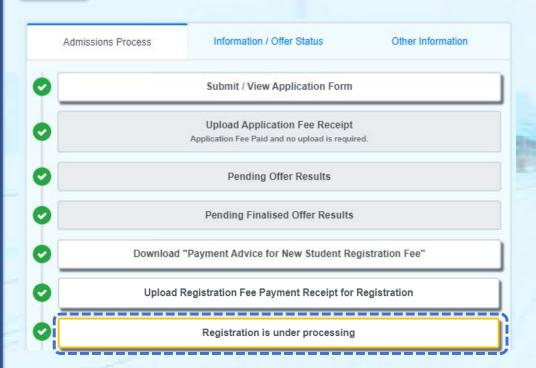




- Click to check your uploaded registration fee payment receipt
- If you need to re-upload the receipt, click "Remove File", and click "Re-upload Registration Fee Payment Receipt, and Registration"

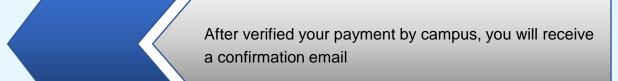
Step 5.

Wait offering campus to verify your paid registration fee



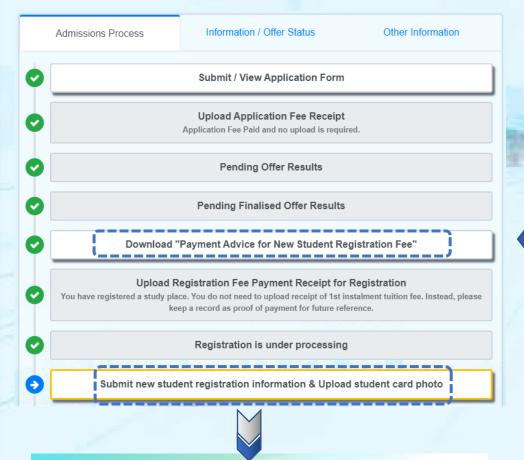
Wait offering campus to verify your paid registration fee (normally within two working days)





Step 6.

Submit New Student Registration Information and upload student photo



If you want to re-download the "Payment Advice for New Student Registration" or the "Notes on Acceptance of Offer and Registration", click "Download Payment Advice for New Student Registration" to download the relevant documents

Vocational Training Council
New Student Registration System 2025 / 2026

Please follow the instruction to submit New Student Registration Information and upload student photo